
Customer Segments & Personas



Language



Average Values



78 %





Customer Agents

Pre-Application Support

"I may have a limited budget but I want a decent loan"

- 16+ year olds still in full time education Usually have a part time job
- 31 % of Population





Average Values Spend on Loans: 19.4 years old 22.3 hours worked per week £194 per year

Professionals

accommodation

"Work never buys the products I want to use"

outside of UK

Stats:

Persona – Alex Alex Likes / Behaviours Needs

Have above average

Work Full Time (37.5+ hrs per week) May already have a work issued high end device that they use

1.2 insurance claims per year

4.4 family members

67 % of Population Stats:

Spend on Loans:

£334 per year


Spend on Loans:

"I'm responsible for getting the products to the customers"

Persona – Kevin Kevin Likes / Behaviours Needs

Involvement in full customer lifecycle Responsible for supporting the customer Work 6 day weeks (Mon-Sat)

12 % of Internal Workforce



Average Values Spend on Loans: 8.2 years of experience in role



3.7 years with current employee

£294 per year Activity: Further information: http://bad.tools

Defaults

© The BAD Toolkit Ltd, 2019